

### 2020-21 School Year: Academic Performance Framework

In the Academic Performance Framework, schools earn points for performance, which are totaled to a final score and performance level. See the Framework Technical Guide for details.

### **Pinecrest Academy of Northern Nevada MS**

Address: 1150 Silent Sparrow Dr, Sparks, NV, 89441

Website: https://www.pinecrestnnv.org/

Oct. 1 2020 Enrollment: 116 2020-21 Grades Served: 6-7 **2020-21 NSPF Rating: N/A Comparison District:** Washoe

2020-21 Comparison School: Shaw MS

2020-21

N/A

**An Academic Performance Framework** rating cannot be calculated. A 2020-21 NSPF star rating is unavailable, which is required for this rating.

2019-20

N/A

2019-20 Framework ratings were not calculated.

#### **SCORING TABLE**

| <20      | ≥20 and <50   | ≥50 and <80 | ≥80      |
|----------|---------------|-------------|----------|
| BELOW    | DOES NOT MEET | MEETS       | EXCEEDS  |
| STANDARD | STANDARD      | STANDARD    | STANDARD |

#### **NEVADA SCHOOL RATINGS INDICATOR (60 POINTS)**

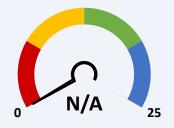
60% of charter school score in Nevada school ratings (NSPF).




This indicator cannot be calculated, as 2020-21 NSPF index scores are unavailable.

# **GEOGRAPHICAL COMPARISONS INDICATOR (25 POINTS)**

Charter school NSPF performance vs. comparison district/school(s).





NSPF SCORE VS. COMPARISON DISTRICT (10 POINTS)



**NSPF SCORE VS. COMPARISON SCHOOL (15 POINTS)** 

This indicator and its measures cannot be calculated, as 2020-21 NSPF index scores are unavailable.

## **ENROLLMENT DIVERSITY INDICATOR (15 POINTS)**

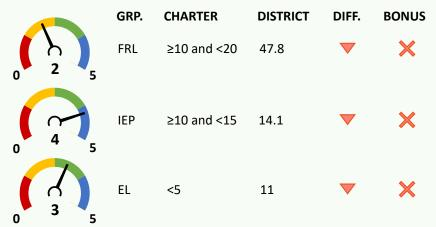
Charter school FRL, IEP, and EL enrollment rates vs. comparison district.



**Bonus Indicator Points: 0** One point per group with at least 25%

increase over prior year rate, up to indicator maximum.

### 10/1/20 CHARTER VS. DISTRICT 6-8 ENROLLMENT RATES (5 POINTS EACH)



# SCHOOL PROGRESS INDICATOR (NO POINTS)

Charter school changes in Math/ELA non-proficiency.

Non-Proficiency Rates (%)

2019-20 2020-21

N/A 61.7 Lacks 2 years of Math data

N/A 44.7 Lacks 2 years of ELA data