

2020-21 School Year: Academic Performance Framework

In the Academic Performance Framework, schools earn points for performance, which are totaled to a final score and performance level. See the Framework Technical Guide for details.

Pinecrest Academy of Nevada Cadence ES

Address: 225 Grand Cadence Dr, Henderson, NV, 89015

Website: https://www.pinecrestcadence.org/

Oct. 1 2020 Enrollment: 806 2020-21 Grades Served: K-5 **2020-21 NSPF Rating: N/A Comparison District:** Clark

2020-21 Comparison School: Sewell ES

2020-21

N/A

An Academic Performance Framework rating cannot be calculated. A 2020-21 NSPF star rating is unavailable, which is required for this rating.

2019-20

N/A

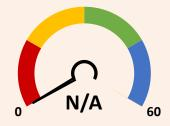
2019-20 Framework ratings were not calculated.

SCORING TABLE

| <20 | ≥20 and <50 | ≥50 and <80 | ≥80 |
|----------|---------------|-------------|----------|
| BELOW | DOES NOT MEET | MEETS | EXCEEDS |
| STANDARD | STANDARD | STANDARD | STANDARD |

NEVADA SCHOOL RATINGS INDICATOR (60 POINTS)

60% of charter school score in Nevada school ratings (NSPF).



This indicator cannot be calculated, as 2020-21 NSPF index scores are unavailable.

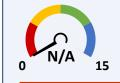
GEOGRAPHICAL COMPARISONS INDICATOR (25 POINTS)

Charter school NSPF performance vs. comparison district/school(s).





NSPF SCORE VS. COMPARISON DISTRICT (10 POINTS)



NSPF SCORE VS. COMPARISON SCHOOL (15 POINTS)

This indicator and its measures cannot be calculated, as 2020-21 NSPF index scores are unavailable.

ENROLLMENT DIVERSITY INDICATOR (15 POINTS)

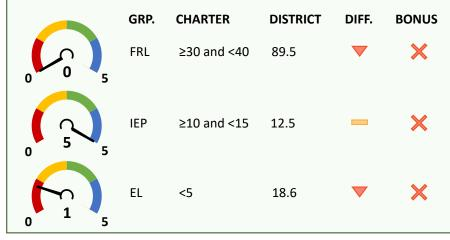
Charter school FRL, IEP, and EL enrollment rates vs. comparison district.



One point per group with at least 25% increase over prior year rate, up to

indicator maximum.

10/1/20 CHARTER VS. DISTRICT K-5 ENROLLMENT RATES (5 POINTS EACH)



SCHOOL PROGRESS INDICATOR (NO POINTS)

Charter school changes in Math/ELA non-proficiency.

Non-Proficiency Rates (%)

2019-20 2020-21

N/A 49.1 Lacks 2 years of Math data

N/A 37.6 Lacks 2 years of ELA data