









# SPCSA Academic Performance Framework Overviews

October 7, 2022











### **OUTLINE**



- Purpose of SPCSA Academic Performance Framework
- History of SPCSA Academic Performance Framework
- Ratings in the SPCSA Academic Performance Framework
- Resources
- Next Steps





- Nevada Revised Statute (<u>NRS 388A.273</u>) requires charter school sponsors like the SPCSA to include academic, financial, and organizational performance frameworks in charter contracts.
- Performance frameworks are used by charter school authorizers across the nation to provide charter school boards/leaders and the public with clear expectations, fact-based oversight, information, and timely feedback—all while ensuring charter autonomy.
- The SPCSA Academic Framework:
  - Helps the SPCSA meet the following goals in the 2019-24 SPCSA Strategic Plan:
    - Provide families with access to high-quality schools.
    - Ensure that every SPCSA student succeeds including those from historically underserved student groups.
    - Increase the diversity of students served by SPCSA schools.
  - Provides additional information (beyond NSPF star ratings, financial data, etc.) that helps inform authorizing decisions.







- Designed with significant stakeholder input, including SPCSA charter school leaders, members of the NDE Accountability team, and the SPCSA Authority (Board), including multiple:
  - Listening sessions;
  - Academic Framework Working Group meetings; and
  - Updates to the SPCSA Board on progress.

#### History

- Approved by the SPCSA Board on June 28, 2019.
- 2018-19 SY: Informational only and released to school leaders in March 2020.
- 2019-20 SY: Due to COVID-19 and the lack of NSPF star ratings, schools did not receive an overall Framework rating, but data were provided where available.
- 2020-21 SY: Due to COVID-19 and the lack of NSPF star ratings, schools did not receive an overall Framework rating, but data were provided where available.
- SPCSA Board revised requirements to receive a Framework rating on June 27, 2022<sup>1</sup>.
- 2021-22 SY: SPCSA will calculate Framework ratings (released in late Oct / early Nov).

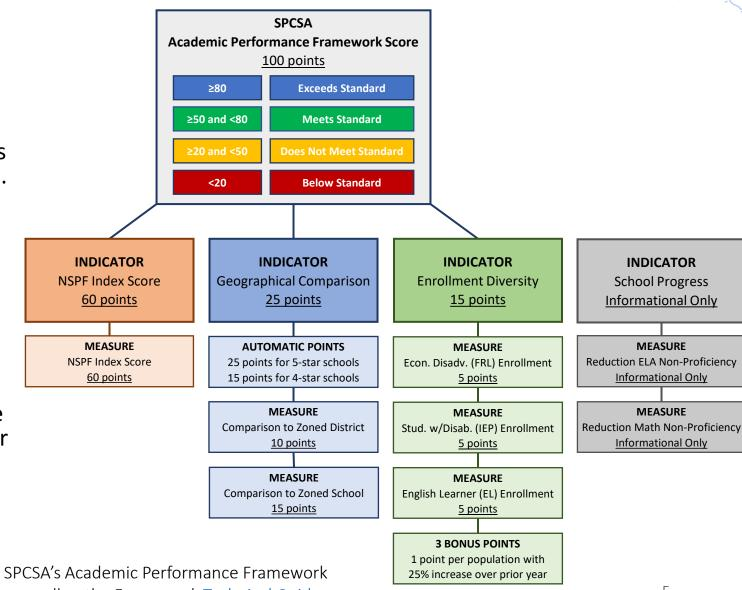


## Framework Overview





- Schools earn points based on their performance in the measures.
- Points for measures are totaled under indicators, and indicator points are summed to a score from 1 to 100.
- The point total is then tied to one of four performance levels (ratings):
  - **Exceeds Standard**
  - Meets Standard
  - Does Not Meet Standard
  - **Below Standard**
- To receive an overall rating, an NSPF star rating is required. In years where NSPF scores are released without star ratings, an NSPF index score that meets NSPF requirements to receive a star rating is required.





Further details may be found in the SPCSA's Academic Performance Framework training presentation and recording, as well as the Framework Technical Guide.

#### 2020-21 School Year: Academic Performance Framework

In the Academic Performance Framework, schools earn points for performance, which are totaled to a final score and performance level. See the Framework Technical Guide for details.

#### The Meadows Charter ES

Address: 10 The Meadows Dr, Las Vegas, NV, 89015 Website: http://www.themeadowscharterschool.net/

Oct. 1 2020 Enrollment: 503 2020-21 Grades Served: K-5 2020-21 NSPF Rating: 4 stars Comparison District: Clark

2019-20 Comparison School: The Springs ES

60.50
MEETS STANDARD

N/A

2019-20 Framework ratings
were not calculated.

#### SCORING TABLE

-20		. Fo.   1 .00	
<20	≥20 and <50	≥50 and <80	≥80
BELOW	DOES NOT MEET	MEETS	EXCEEDS
STANDARD	STANDARD	STANDARD	STANDARD

**ENROLLMENT DIVERSITY INDICATOR (15 POINTS)** 

**^Bonus Indicator Points: 1** 

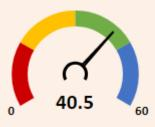
increase over prior year rate.

One point per group with at least 25%

Charter school FRL, IEP, and EL enrollment rates vs. comparison district.

#### **NEVADA SCHOOL RATINGS INDICATOR (60 POINTS)**

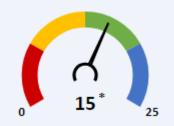
60% of charter school score in Nevada school ratings (NSPF).



NSPF Score: 67.5

#### GEOGRAPHICAL COMPARISONS INDICATOR (25 POINTS)

Charter school NSPF performance vs. comparison district/school(s).



The charter school's 4-star NSPF rating earned 15 automatic points in this indicator. If comparisons below total >15 points, those are earned instead.

\*Automatic Indicator Points: 15

#### NSPF SCORE VS. COMPARISON DISTRICT (10 POINTS)



CHARTER DISTRICT DIFFERENCE

67.5 50.9 ▲ 16.6

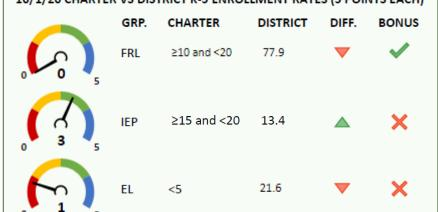
Comparison district is Clark. District score is average NSPF score for

#### NSPF SCORE VS. COMPARISON SCHOOL (15 POINTS)

rated Clark ES.



#### 10/1/20 CHARTER VS DISTRICT K-5 ENROLLMENT RATES (5 POINTS EACH)



#### SCHOOL PROGRESS INDICATOR (NO POINTS)

Charter school changes in Math/ELA non-proficiency.

Non-Proficiency Rates (%)

2019-20 2020-21

36.1 41.9 Math Non-Proficiency Increased

30.7 31.1 🔯 ELA Non-Proficiency Increased







# Where to Find More Information

- The most recent SPCSA Academic Performance Framework <u>Technical Guide</u> outlines the Framework in detail, including the business rules for all calculations performed.
- The <u>Performance Framework Reports</u> section of the SPCSA website contains Academic Framework reports for SPCSA schools for the 2019-20 and 2020-21 school years.
- The SPCSA website also provides a general overview of its Performance Frameworks.







# Next Steps

- At the next SPCSA board meeting, on November 18, 2022, SPCSA staff will share school-level results for <u>both</u> the 2021-22 school year SPCSA Academic Performance Framework and the Nevada School Performance Framework (NSPF).
- With the results of the SPCSA Academic Performance Framework and the NSPF, staff may recommend board action on November 18, 2022 to:
  - Lift notices due to prior academic performance concerns at schools.
  - Require certain schools to develop remediation plans due to academic performance concerns.



# Thank you!

charterschools.nv.gov

