











# SPCSA Class of 2020-21 4-Year Graduation Rates





December 3, 2021









#### **OUTLINE**

- Graduation Rates Overview
- Highlights
- 4-Year Adjusted Cohort Graduation Rates (ACGR)
  - SPCSA vs. State Trend (Class of 2016-17 to 2020-21)
  - SPCSA vs. Nevada Districts (Class of 2020-21)
  - SPCSA Schools (Class of 2020-21)
  - SPCSA School Changes (Class of 2020-21 vs. Class of 2019-20)
  - SPCSA Student Groups Trends (Class of 2018-19 to 2020-21)
  - SPCSA vs. State Student Groups (Class of 2020-21)
- SPCSA, SPCSA School, and State: Advanced or CCR Diploma Rates (Class of 2020-21)
- Conclusions







- Schools start with a "cohort" of first-time 9th graders in a particular school year.
  - For the class of 2020-21, the cohort entered 9<sup>th</sup> grade in the 2017-18 school year.
- The cohort is "adjusted" by:
  - Adding students who transfer in after the 9th grade.
  - Subtracting students who transfer out.
- The 4-year ACGR is the percent of students in this cohort graduating within four years.
  - ACGR = # graduates / (# graduates + # non-graduates) \* 100
- 4- and 5-year ACGRs are included in the annual high school NSPF (Nevada school ratings).
  - The 4-year ACGR is worth up to 25 points, while the 5-year ACGR is worth up to 5 points.
  - The Advanced or CCR Diploma measure (which uses the 4-year ACGR dataset) is worth up to 5 points.
  - The NSPF is worth a possible 100 points.



## SPCSA 4-Year Graduation Rates Highlights



The 4-year graduation rate for the SPCSA class of 2020-21 was 86.8%—the second consecutive year the SPCSA has outperformed the state.

The SPCSA graduation rate improved by 2.6 percentage points over last year, an increase larger than all but four Nevada districts.

Twenty-three SPCSA schools outperformed the state rate, with sixteen above 95%.

Year over year, graduation rates increased for nine SPCSA student groups.

Twelve SPCSA student groups outperformed their state groups, including all race/ethnicity categories, Economically Disadvantaged Students (FRL), Students with Disabilities (IEP), and English Language Learners (ELL).

Almost half of SPCSA graduates were awarded a more rigorous Advanced or College and Career Ready (CCR) diploma.



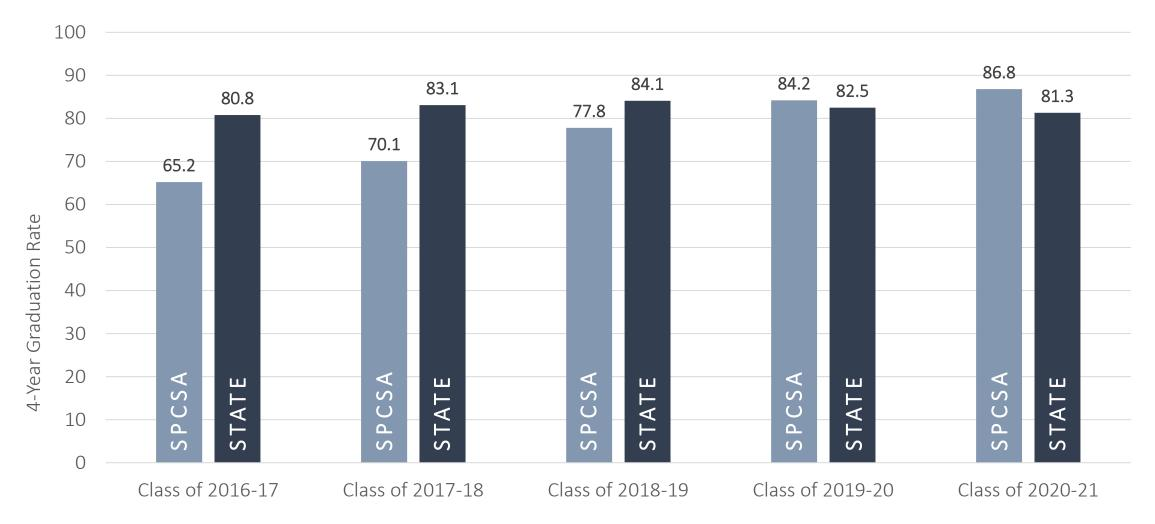






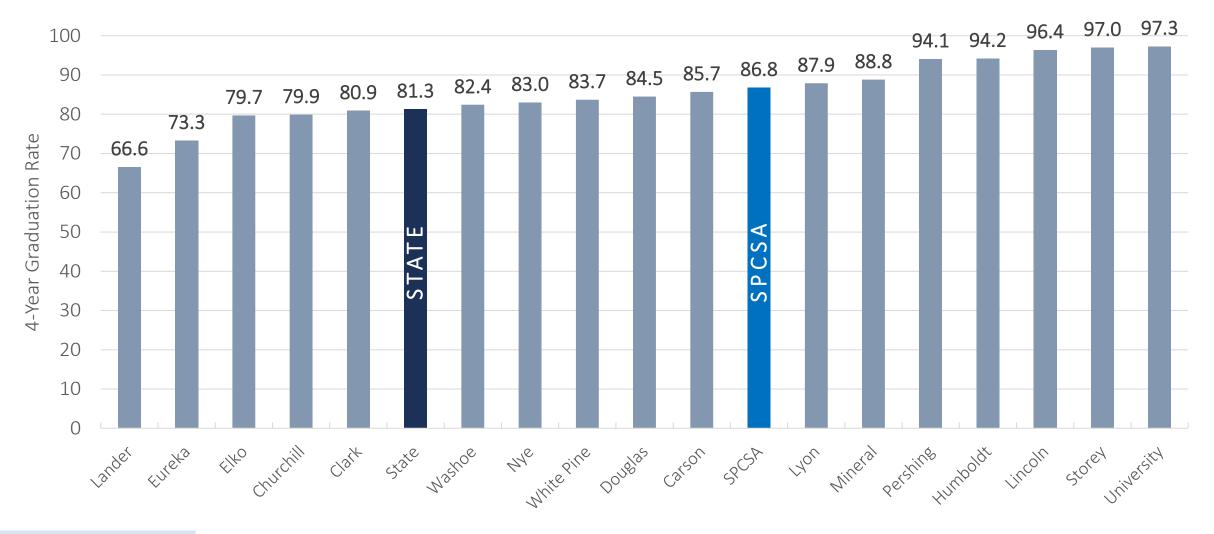
#### SPCSA vs. State: 4-Year Graduation Rate Trend







#### SPCSA vs. Nevada: Class of 2020-21 4-Year Graduation Rates





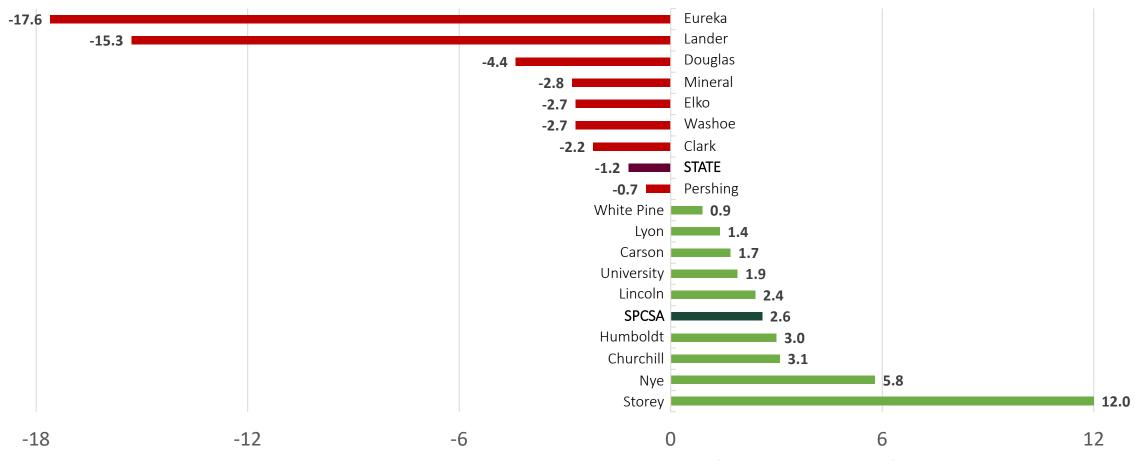






## SPCSA vs. Nevada: Change in 4-Year Graduation Rates

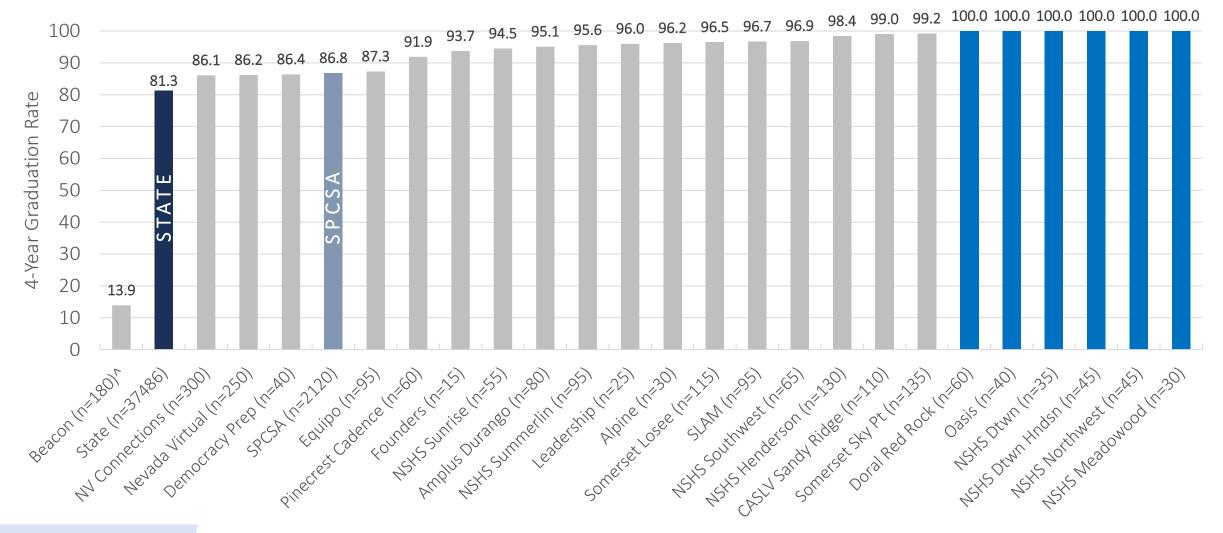








#### SPCSA Schools: Class of 2020-21 4-Year Graduation Rates





The n-sizes displayed are the sum of graduates plus non-graduates and have been rounded for privacy reasons. Rates were calculated and truncated to one decimal place.







## SPCSA Schools: Changes in 4-Year Graduation Rates



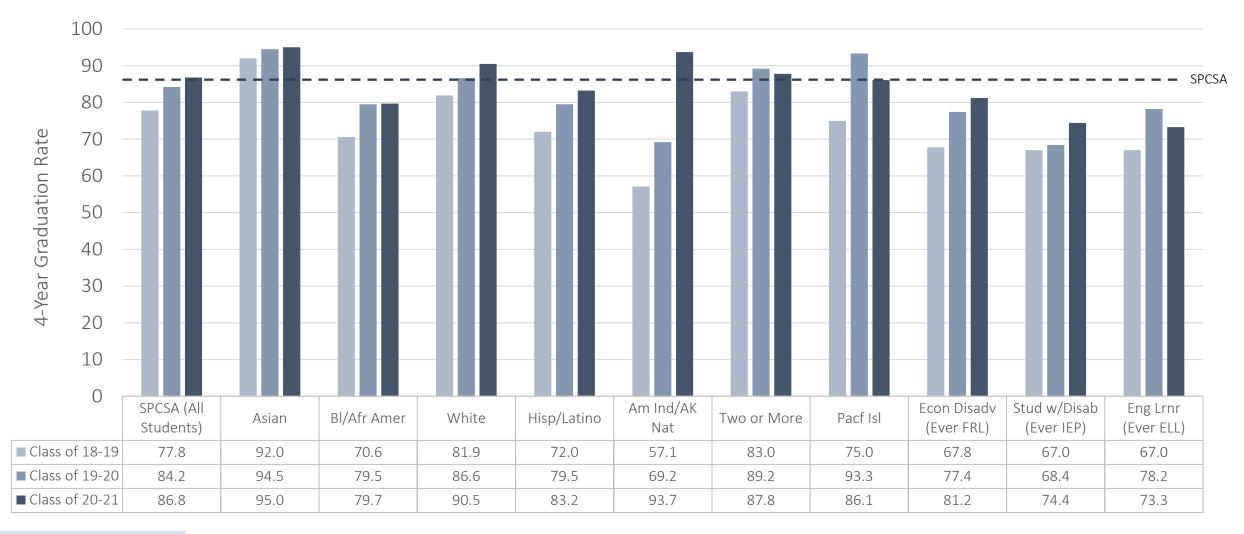
School	2019-20 Rate	2020-21 Rate	Change
NV Connections	80.2	86.1	<b>▲</b> 5.9
SPCSA	84.2	86.8	<b>2.6</b>
NSHS Downtown	97.5	100.0	<b>▲</b> 2.5
SLAM	94.3	96.7	<b>▲</b> 2.4
Leadership	94.4	96.0	<b>1.6</b>
Somerset Losee	95.8	96.5	▲ 0.7
NSHS Henderson	98.3	98.4	▲ 0.1
Doral Red Rock	100.0	100.0	<del>-</del> 0.0
NSHS Meadowood	100.0	100.0	<del>-</del> 0.0
Oasis	100.0	100.0	<del>-</del> 0.0
Somerset Sky Pointe	100.0	99.2	▼-0.8
CASLV Sandy Ridge	100.0	99.0	<b>▼</b> -1.0
STATE	82.5	81.3	<b>▼</b> -1.2
Pinecrest Cadence	93.6	91.9	<b>▼</b> -1.7
NV Virtual	88.6	86.2	<b>▼</b> -2.4
NSHS Southwest	100.0	96.9	▼-3.1
Amplus Durango	98.3	95.1	▼-3.2
Alpine	100.0	96.2	▼-3.8

School	2019-20 Rate	2020-21 Rate	Change
NSHS Summerlin	100.0	95.6	<b>▼</b> -4.4
NSHS Sunrise	100.0	94.5	▼-5.5
Beacon^	20.0	13.9	▼-6.1
Founders	100.0	93.7	▼-6.3
Democracy Prep	93.9	86.4	<b>▼</b> -7.5
Equipo	96.3	87.3	▼-9.0
NSHS Dtwn Hndrsn	N/A	100.0	N/A
NSHS NW	N/A	100.0	N/A







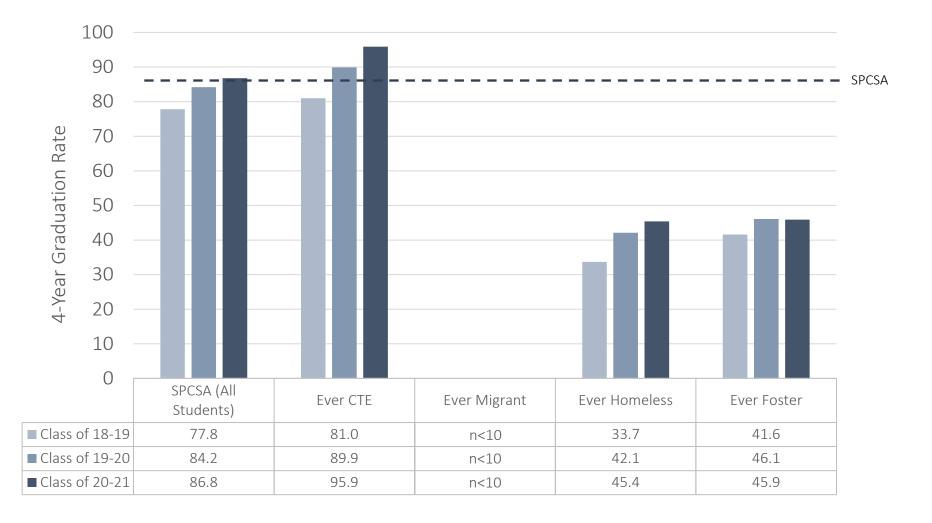














# SPCSA vs. State Student Groups: Class of 2020-21 4-Year Graduation Rates

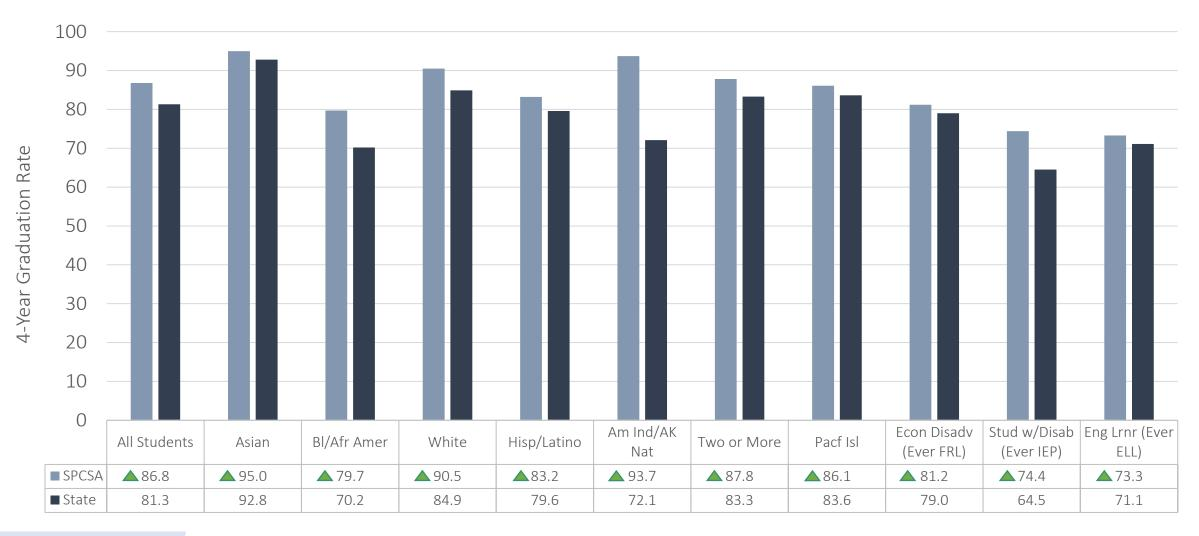














#### SPCSA vs. State Student Groups: Class of 2020-21 4-Year Graduation Rates

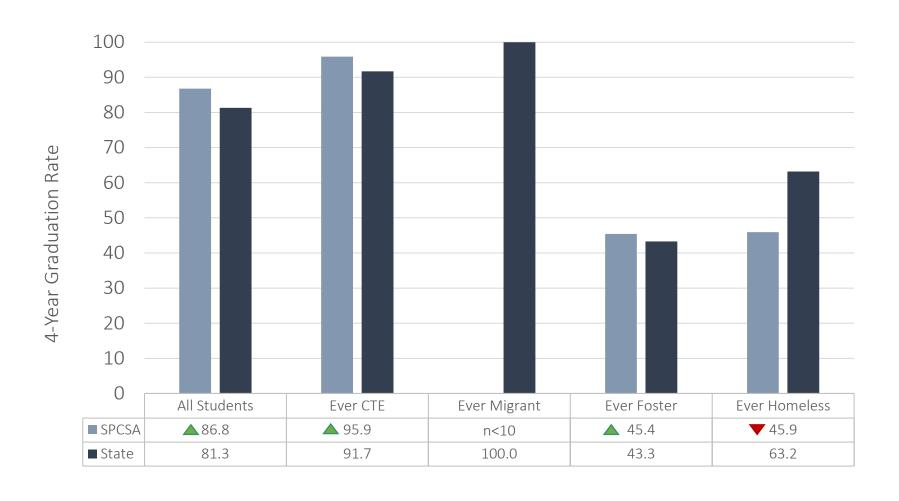














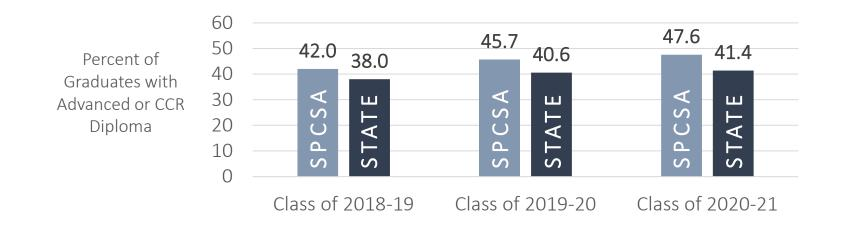




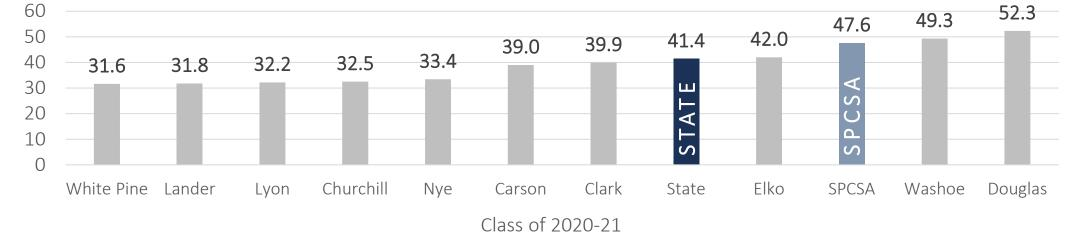






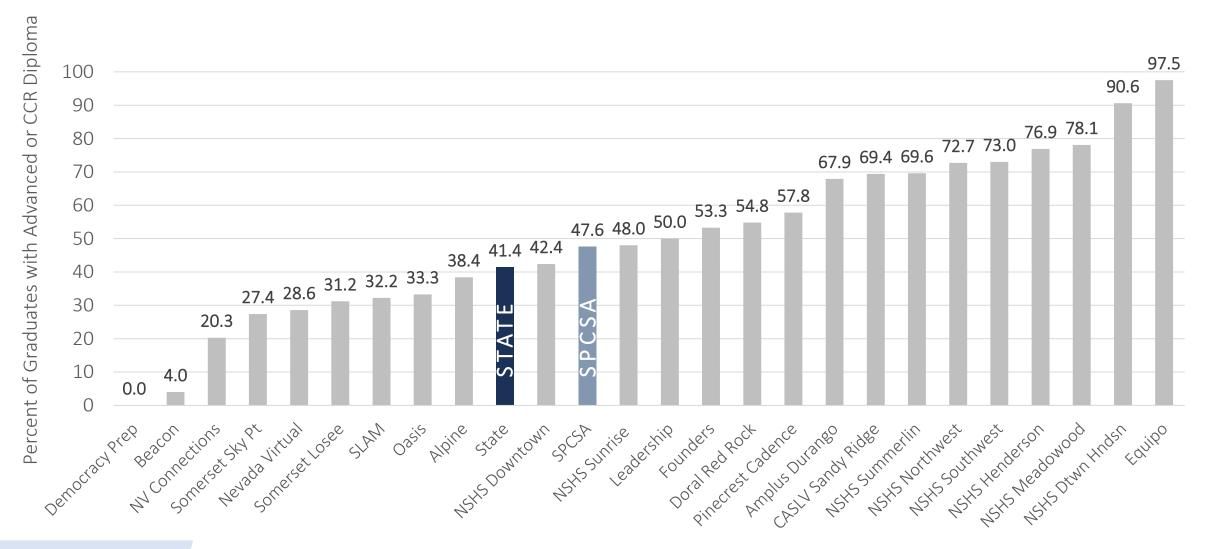








#### Class of 2020-21: SPCSA Advanced or CCR Diploma Rates





#### SPCSA Graduation Rates Conclusions



- The 4-year graduation rate for the SPCSA class of 2020-21 is 86.8%—the second consecutive year the SPCSA has outperformed the state.
- The SPCSA graduation rate improved by 2.6 percentage points over last year, an increase larger than all but four Nevada districts.
- Twenty-three SPCSA schools outperformed the state rate, with sixteen above 95%.
- Year over year, graduation rates increased for nine SPCSA student groups, including students identifying as Hispanic/Latino as well as Economically Disadvantaged Students (FRL), Students with Disabilities (IEP), and English Language Learners (ELLs).
- Twelve SPCSA student groups outperformed their state groups, including all race/ethnicity categories, Economically Disadvantaged Students (FRL), Students with Disabilities (IEP), and English Language Learners (ELL).
- Almost half of SPCSA graduates were awarded a more rigorous Advanced or College and Career Ready (CCR) diploma.



# Thank you!

charterschools.nv.gov

