





**SPCSA Overview** 

# What are public charter schools?

- ✓ Tuition-free, public schools
- ✓ Students enrolled through a lottery (school may not impose any admission criteria\*)
- ✓ Required to take all state assessments (SBAC, ACT, etc.)
- ✓ Governed by volunteer board of directors
- ✓ May not operate for profit
- ✓ Subject to a performance contract with a charter school sponsor

\*Pursuant to NRS 388A.274, a charter school may, with approval from the SPCSA and State Board of Education be rated under the Alternative Performance Framework schools and restrict enrollment to certain students, including those that are significantly under-credited.

# Creation and Purpose

Created in 2011, the purpose of the State Public Charter School Authority is to:



Provide oversight to the charter schools that it sponsors to ensure that those charter schools maintain high educational and operational standards, preserve autonomy and safeguard the interests of pupils and the community.

Serve as a model of the best practices in sponsoring charter schools and foster a climate in this State in which all high-quality charter schools, regardless of sponsor, can flourish.

NRS 388A.150



# About the State Public Charter School Authority

Member board appointed by Governor, Senate Majority Leader, Speaker of the Assembly, State Board of Education, and Charter School Association of Nevada

> Full time employees who conduct oversight of schools and execute Local Education Agency responsibilities (ex. monitoring, technical assistance, managing grants)

> > Offices, one located in Carson City and one located in Las Vegas

> > > S201 Of federal and state grants passed through to schools annually



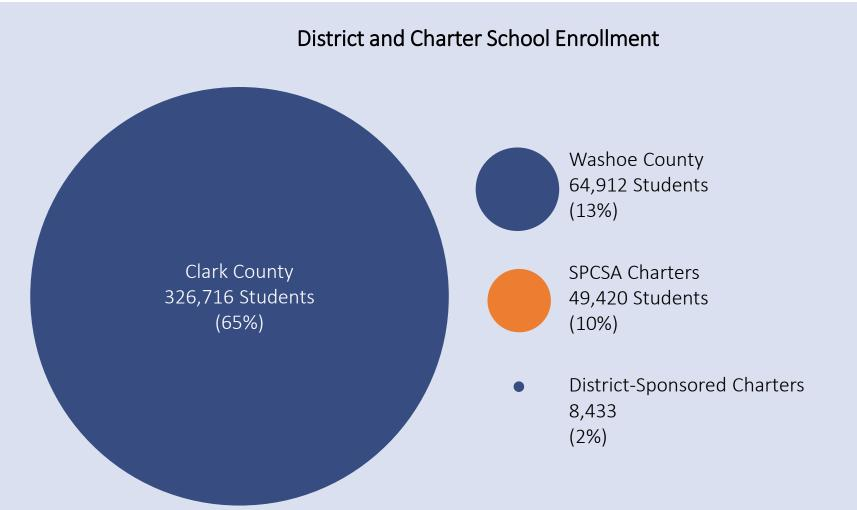




# **Sponsored Schools**

# Overview of Schools and Students Served

There are 60 schools sponsored by the SPCSA located across five counties: Churchill, Clark, Elko, Washoe, and White Pine. Of the schools sponsored by the SPCSA, 85% are located in Clark County.



- Districts under 5k, combined 12,640 Students (3%)
- Elko County10,263 Students(2%)
- Lyon County9,042 Students(2%)
- Carson City7,935 Students(2%)
- Douglas County5,787 Students(1%)
- Nye County5,712 Students(1%)

# SPCSA-Sponsored Schools





By offering a variety of school models, the SPCSA enables Nevada families to choose schools that best align with the needs and interests of their children.

- Alternative High Schools Serving Under-Credited Students
- Arts Integration Schools
- A Montessori School
- A Sports Leadership and Management School
- Dual Enrollment High Schools
- Online or Blended Learning Schools
- Classical Education Schools
- STEM/STEAM Schools

















**Academic Performance** 

# During the 2018-19 school year, SPCSA-sponsored schools showed strong growth and overall performance.

#### Star Ratings



78% of schools rated 3-star or better



64%
4- and 5-Star Schools



11 point increase in 4- and 5-Star Schools compared to prior year

#### **Graduation Rate**



78%
4-year Graduation Rate



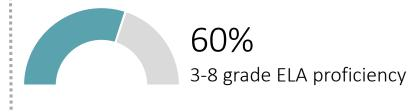
7 point increase compared to prior year

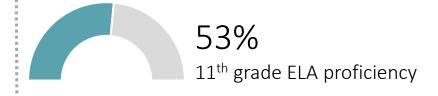
## 14 of 17 high schools

exceeded the statewide graduation rate



#### Student Performance



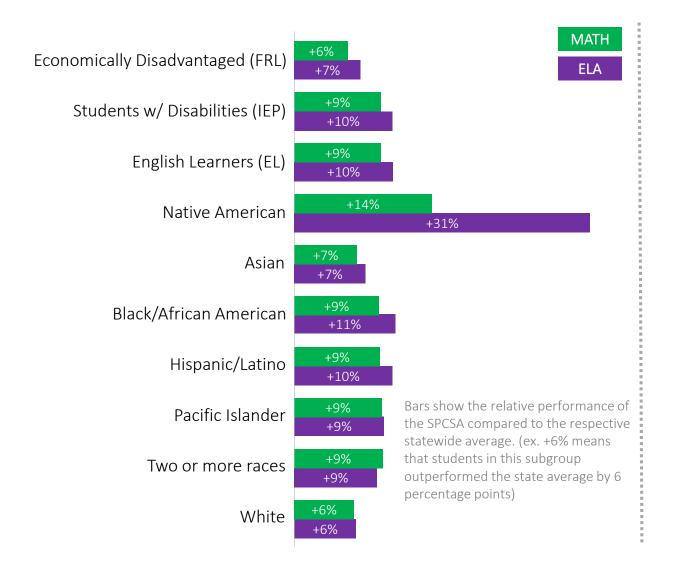


#### 3 consecutive years

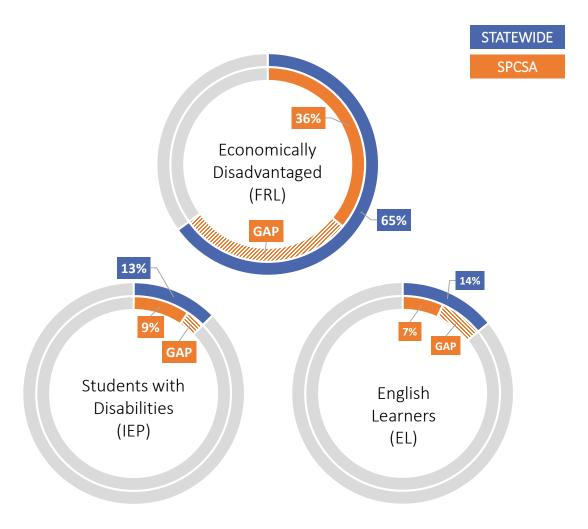
of 3 – 8 grade Math and ELA gains



# All student groups outperformed the state in 3rd-8th grade Math and English Language Arts (ELA)



# We are focused on **increasing access** for underserved student groups



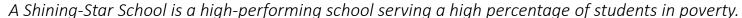
## 2018-19 Awards and Recognitions

Nevada ESEA Distinguished Schools (total of 3 identified statewide)

- Democracy Prep at the Agassi Campus Middle School
- Mater Academy of Northern Nevada Middle School

#### Shining-Star Schools

School	Percent FRL	Star Rating
Mater Academy of Norther Nevada MS	92.8%	5
Equipo Academy MS	>95%	5
Equipo Academy HS	>95%	4
Mater Academy Mt. Vista ES	>95%	4
Mater Academy Mt. Vista MS	>95%	5
Mater Academy Bonanza MS	83.2%	4
Nevada State High School Downtown	71.2%	5
Democracy Prep Agassi MS	>95%	5
Nevada Prep MS	89.1%	5












Strategic Plan



#### Vision

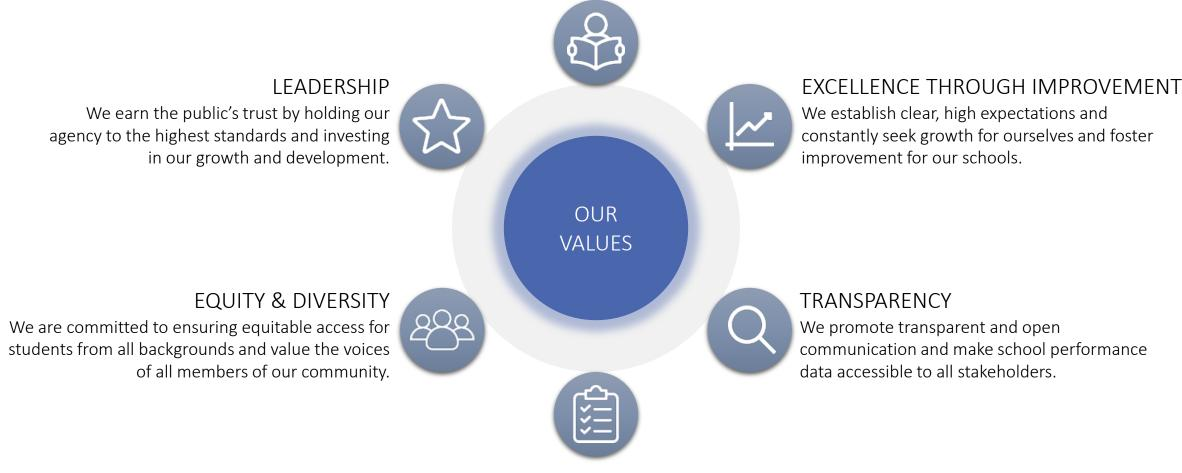
Equitable access to diverse, innovative, and high-quality public schools for every Nevada student.

#### Mission

The SPCSA sponsors, supports, and oversees dynamic and responsive public charter schools that prepare all students for academic, social, and economic success.

#### STUDENT FOCUSED

We put what is best for students at the center of our work and honor the critical role that families play in student success.



#### ACCOUNTABLE AUTOMONOMY

We provide our charter schools with the autonomy to innovate in the best interests of students while holding them accountable for academic results, financial performance, and legal compliance, so that students, families, and taxpayers can be confident in the quality of the schools we sponsor.

#### Five-Year Goals

- ✓ Provide families with access to high quality schools
- ✓ Ensure that every SPCSA student succeeds — including those from historically underserved student groups
- ✓ Increase the diversity of students served by SPCSA schools

# Strategies



Proactive Oversight



Strategic Growth



**Expanded Support** 



Recognize Progress



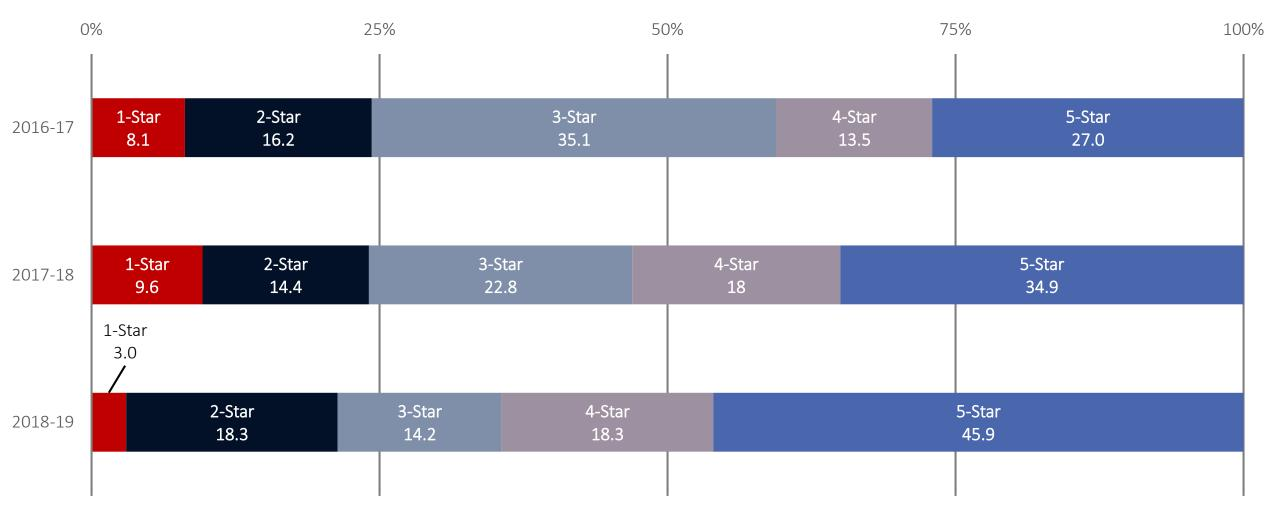




Appendix

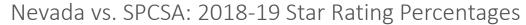
#### 3-Year Star Rating Trend

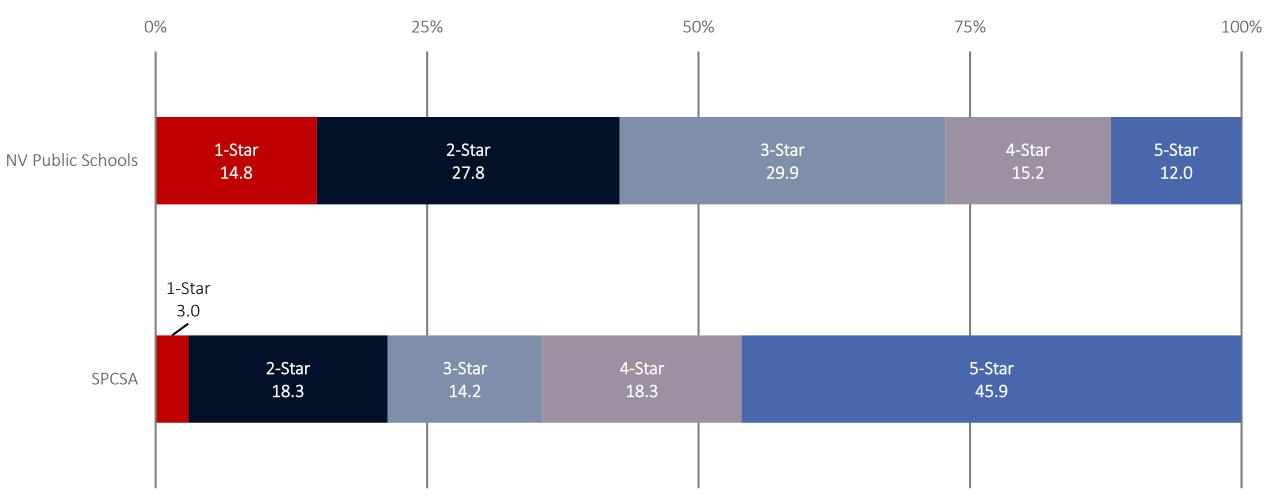




HS were not rated in 2016-17 and are therefore not included in the 2016-17 data shown. ASD schools are included in the NV Public Schools as they were ASD in the years shown.

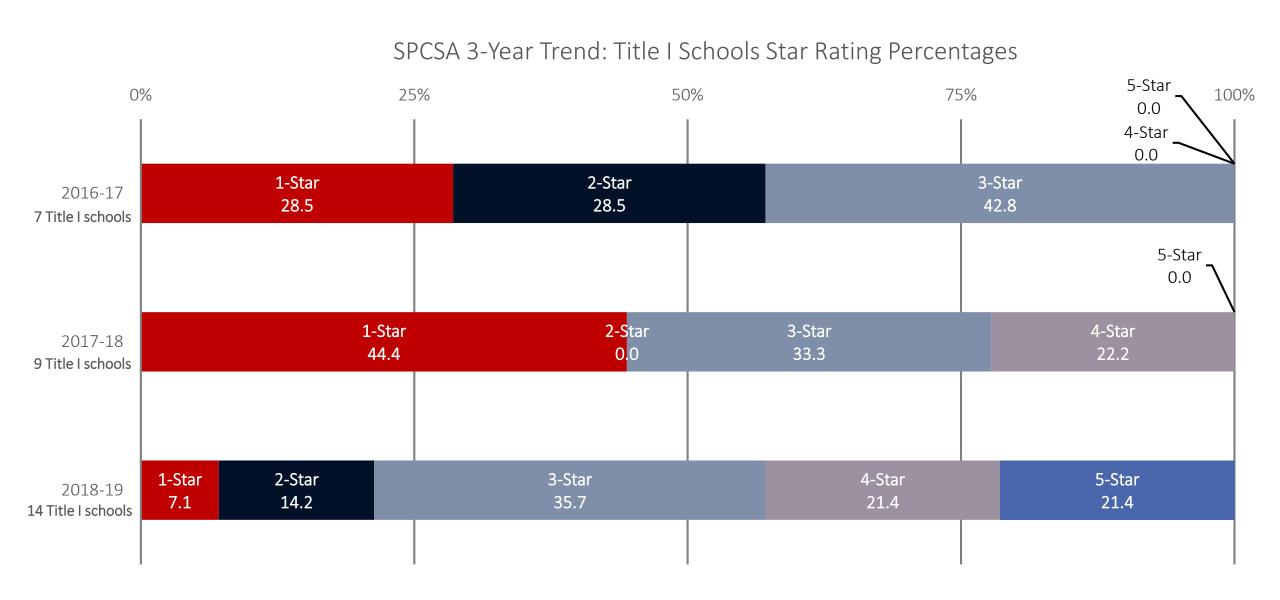
#### Star Rating Comparison





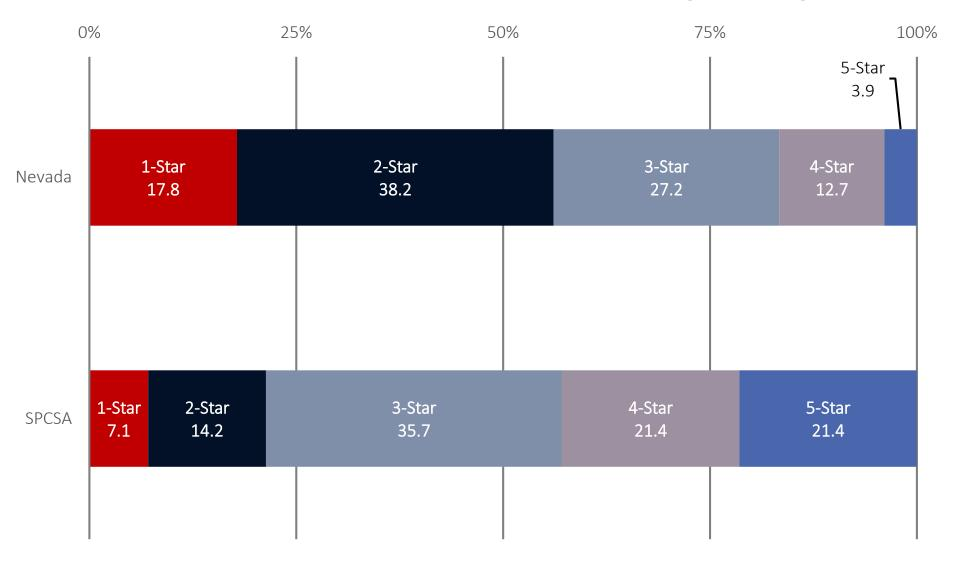
NV Public Schools includes all districts except SPCSA.
ASD schools are included in the NV Public Schools as they were ASD in the year shown.

#### 3-Year Star Rating Trend – Title I Schools



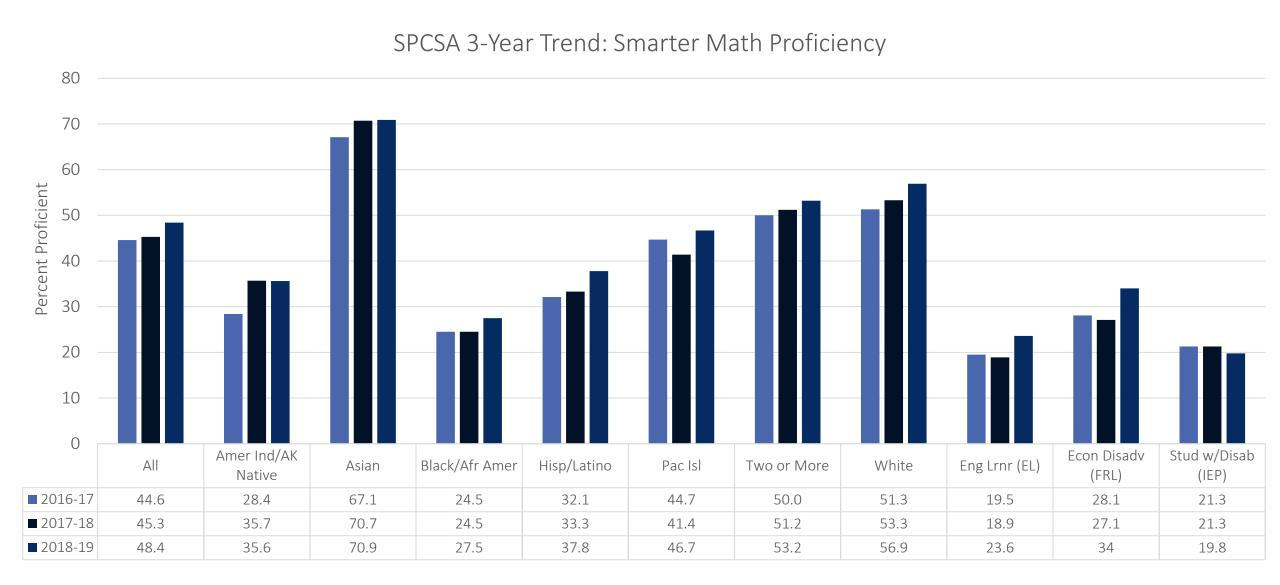
#### Star Rating Comparison – Title I Schools

Nevada vs. SPCSA: 2018-19 Title I Schools Star Rating Percentages





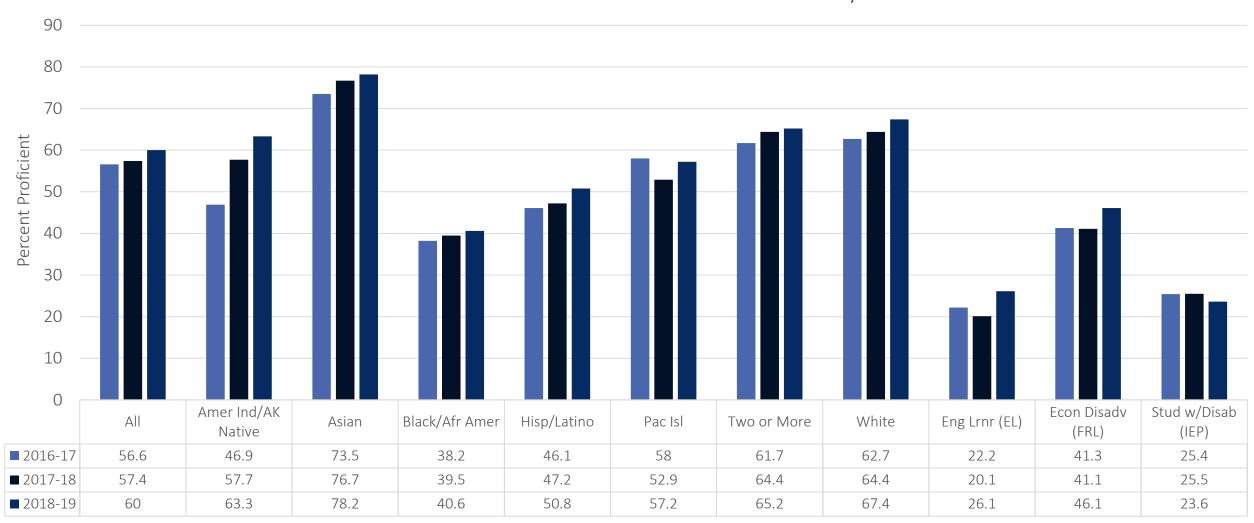
# 3-Year Math Proficiency Trend (3<sup>rd</sup>-8<sup>th</sup> Grade)



Nevada data is from all districts, including SPCSA. ASD schools are not included in SPCSA data as they were local LEA or ASD in the year(s) shown.

# 3-Year English Language Arts Proficiency Trend (3<sup>rd</sup>-8<sup>th</sup> Grade)



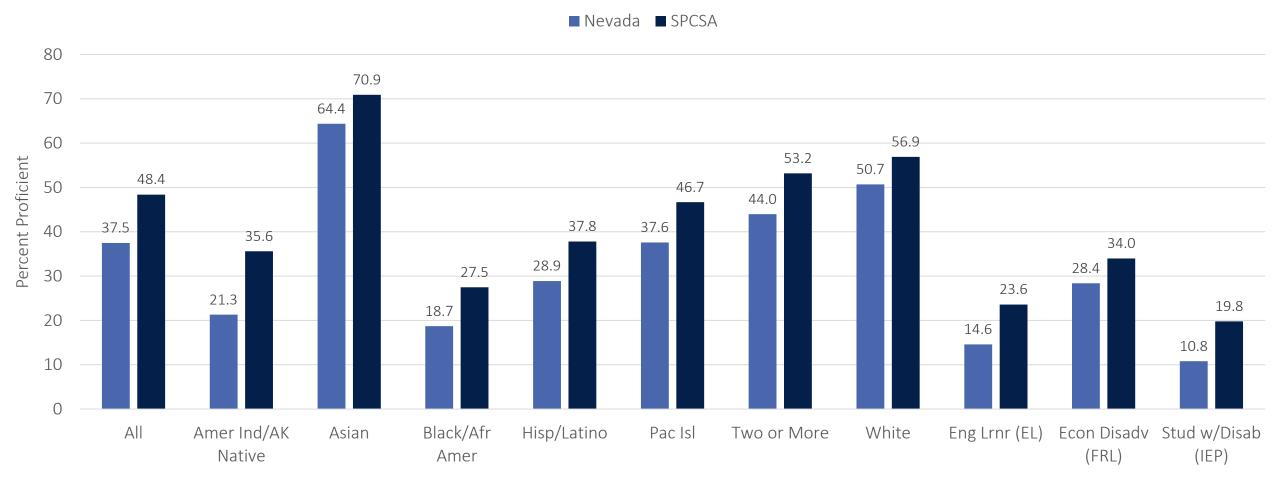


Nevada data is from all districts, including SPCSA.

ASD schools are not included in SPCSA data as they were local LEA or ASD in the year(s) shown.

# Math Proficiency Comparison (3<sup>rd</sup>-8<sup>th</sup> Grade)

Nevada vs. SPCSA: 2018-19 Smarter Math Proficiency

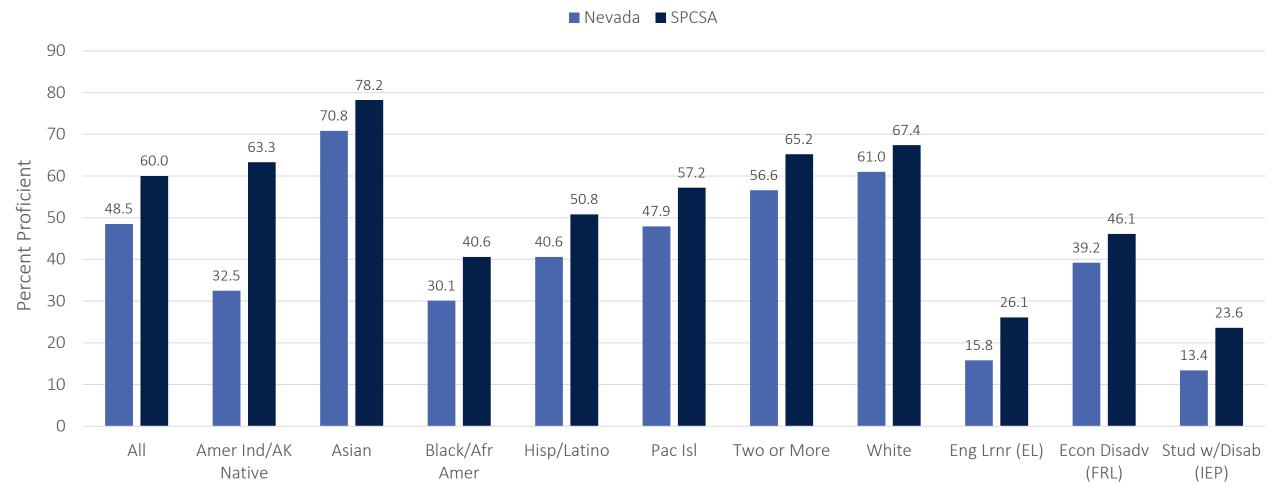


Nevada data is from all districts, including SPCSA.

ASD schools are not included in SPCSA data as they were local LEA or ASD in the year(s) shown.

# English Language Arts Proficiency Comparison (3<sup>rd</sup>-8<sup>th</sup> Grade)

Nevada vs. SPCSA: 2018-19 Smarter ELA Proficiency

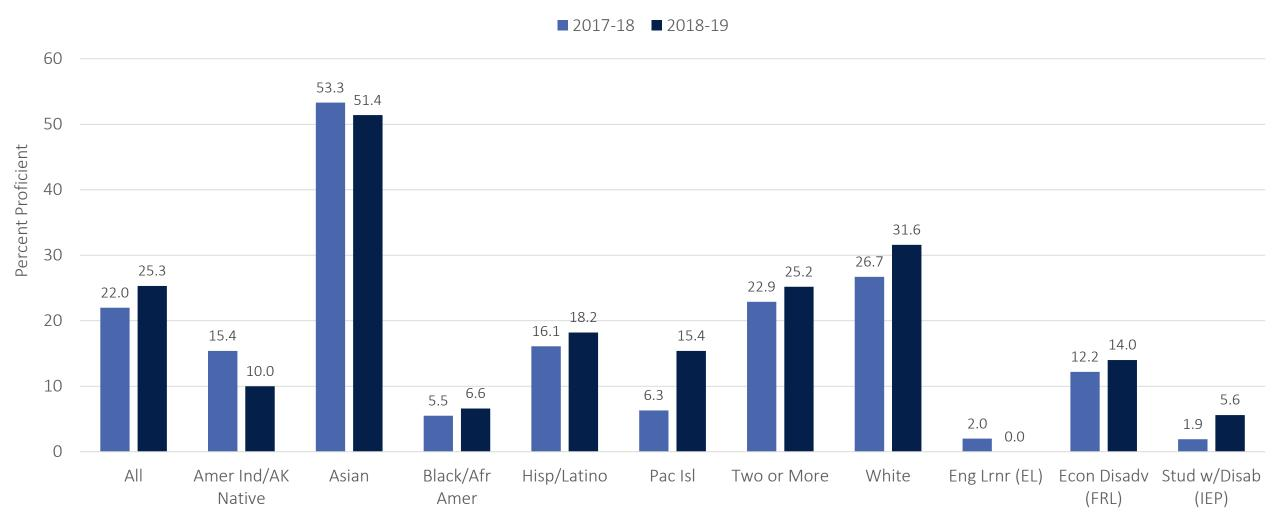


Nevada data is from all districts, including SPCSA.

ASD schools are not included in SPCSA data as they were local LEA or ASD in the year(s) shown.

#### 2-Year Math Proficiency Trend (11th Grade)



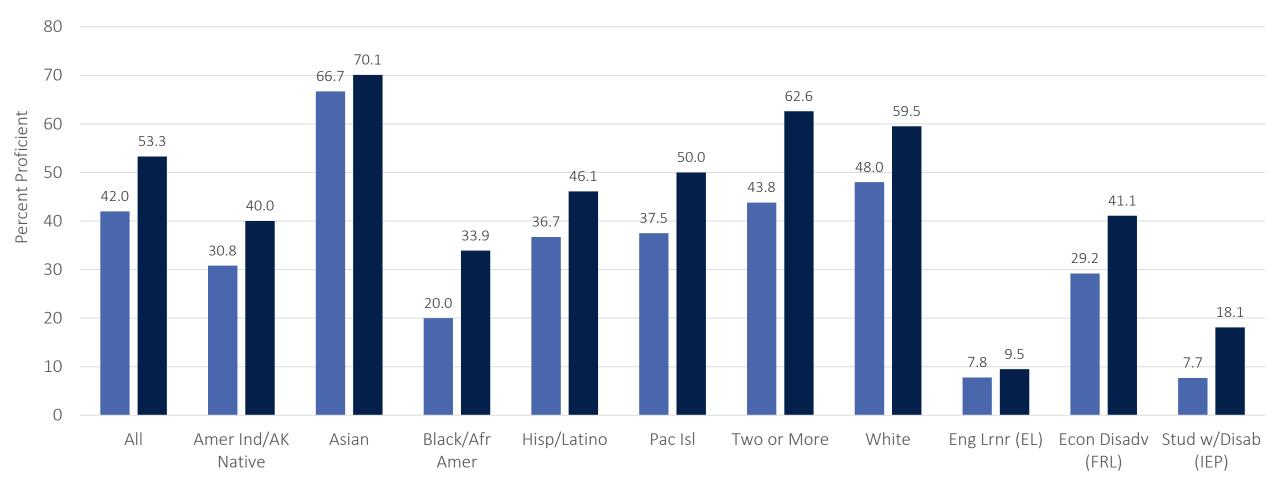


Only two years of data are available for ACT. ASD schools are not included in SPCSA data as they were local LEA or ASD in the year(s) shown.

#### 2-Year English Language Arts Proficiency Trend (11th Grade)

SPCSA 2-Year Trend: ACT ELA Proficiency

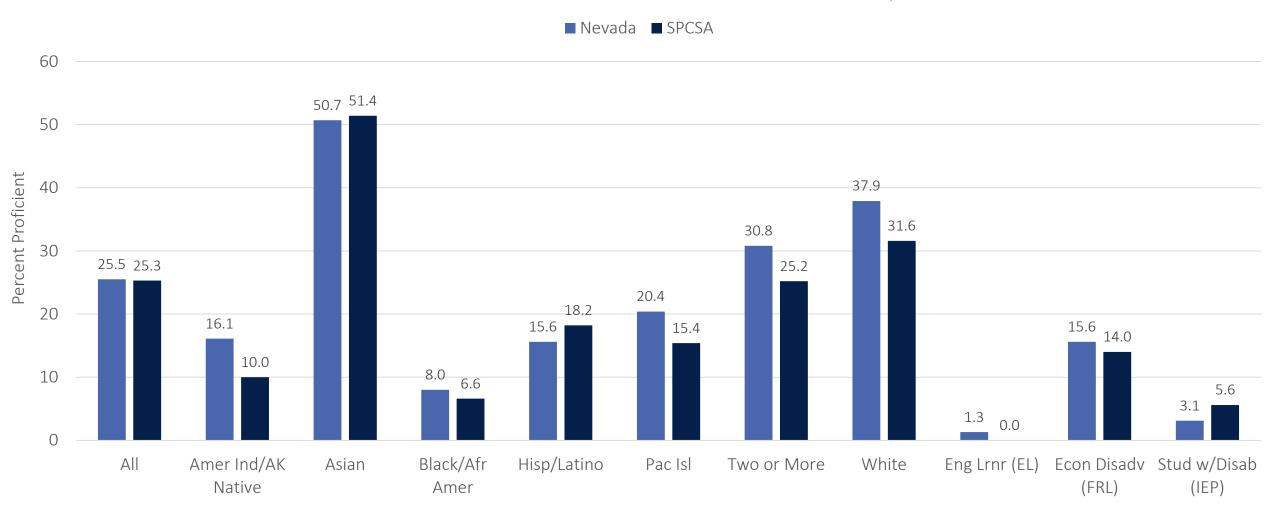
**■** 2017-18 **■** 2018-19



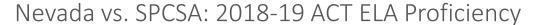
Only two years of data are available for ACT.
ASD schools are not included in SPCSA data as they were local LEA or ASD in the year(s) shown.

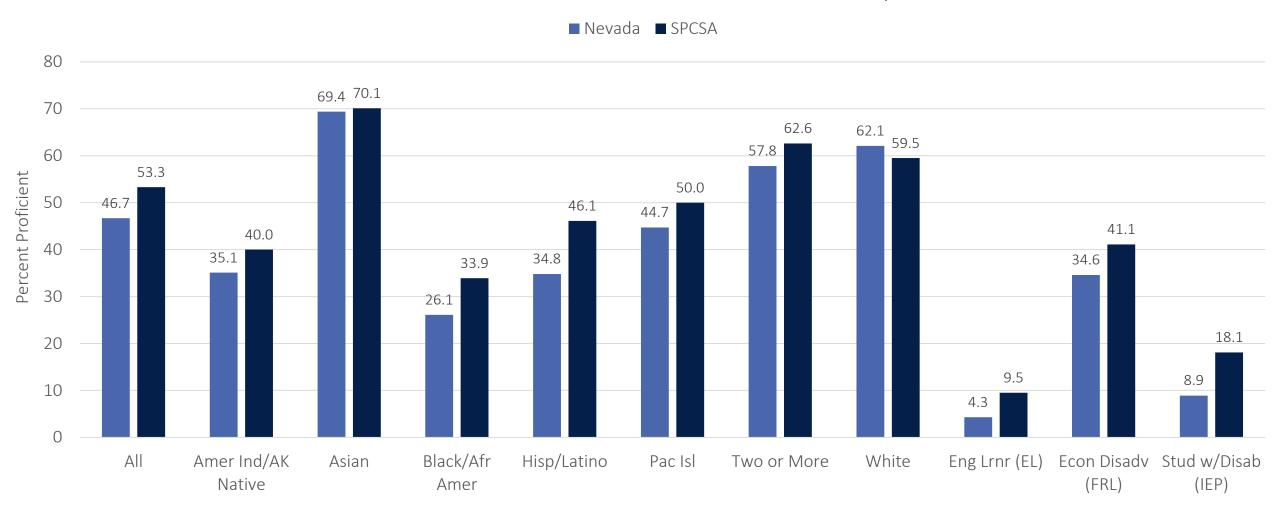
## Math Proficiency Comparison (11th Grade)





# Math Proficiency Comparison (11<sup>th</sup> Grade)





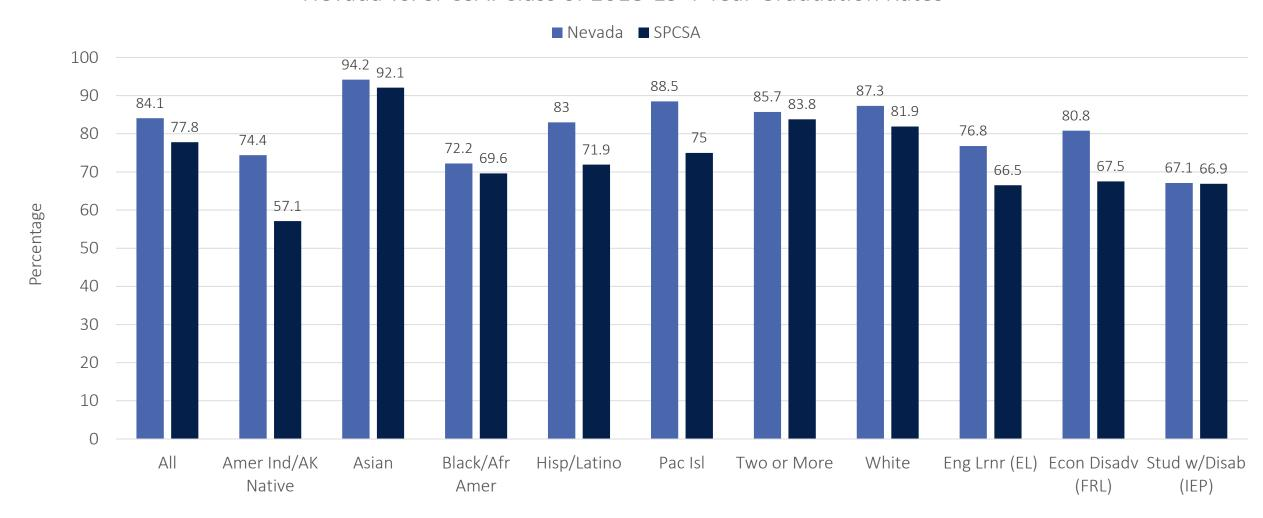
#### **Graduation Rate Trend**

#### SPCSA 3-Year Trend: 4-Year Graduation Rates



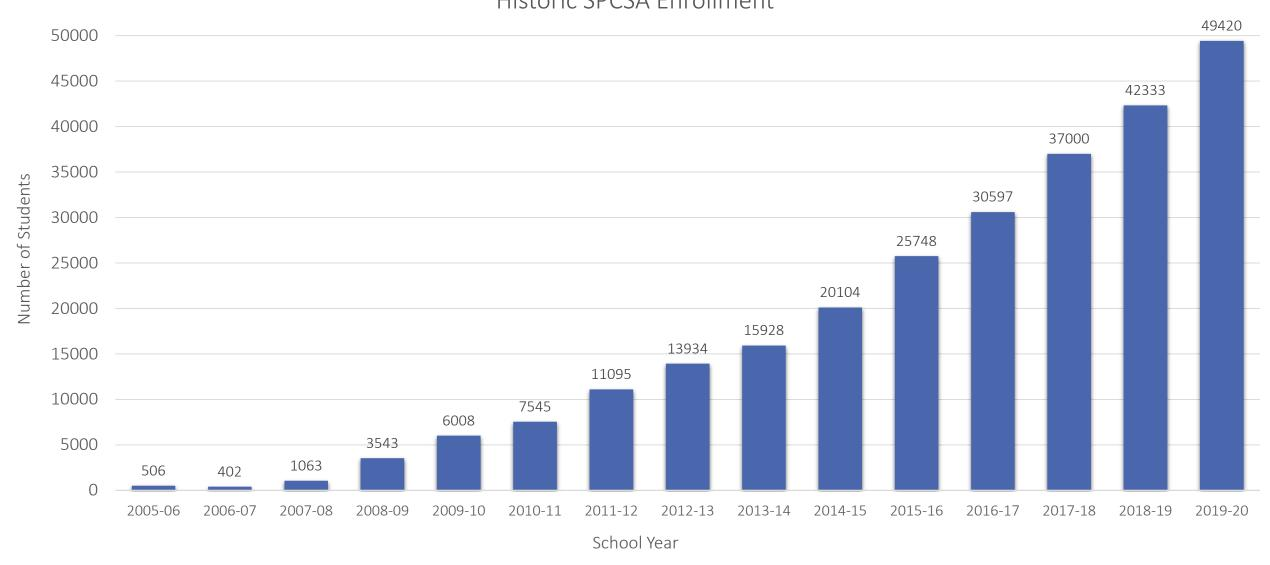
#### Graduation Rate Comparison

#### Nevada vs. SPCSA: Class of 2018-19 4-Year Graduation Rates



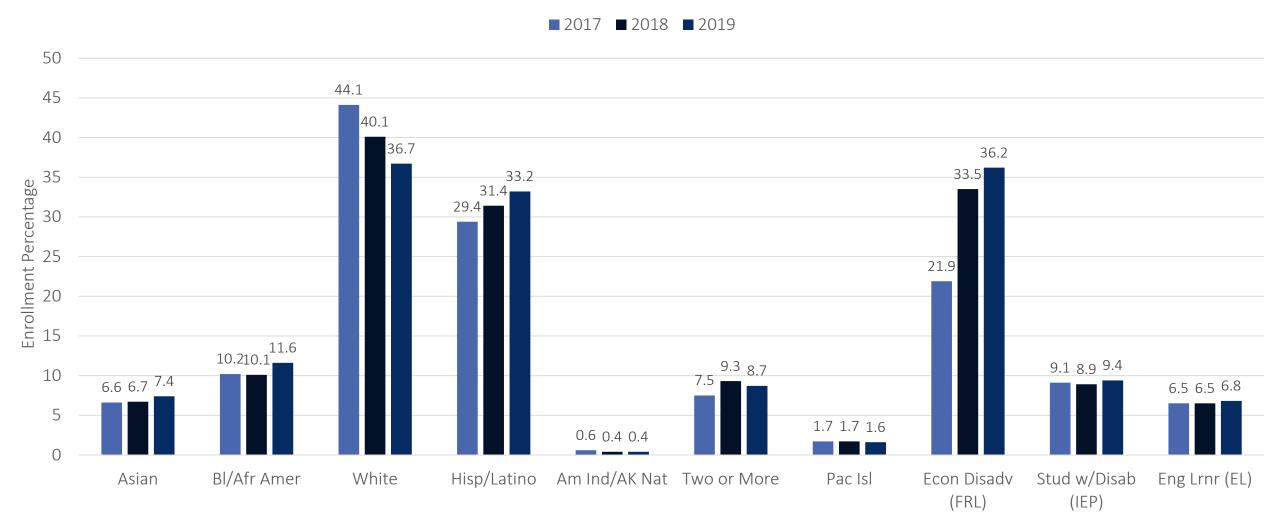
#### **Enrollment Trend**

#### Historic SPCSA Enrollment



#### **Enrollment Trend by Student Group**

#### SPCSA 3-Year Trend: Student Group Enrollment



#### Enrollment Comparison by Student Group



