







COMPARISON





There is a direct correlation between education level and income











Nevada Smarter Balanced Assessment (SBAC) SY 2018-19 Results

Democracy Prep at the Agassi Campus Elementary

ELEMENTARY SCHOOL PROFICIENCY

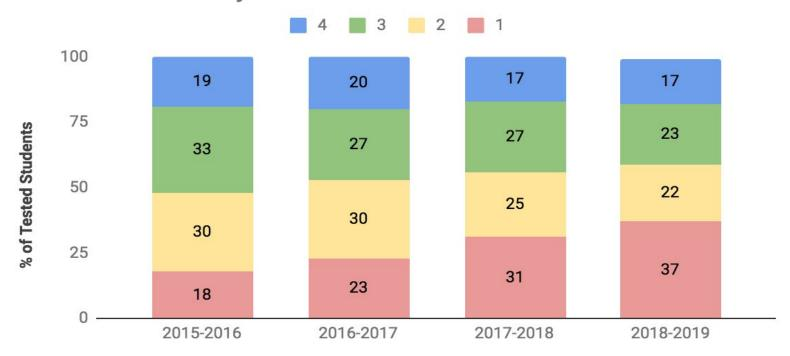




DPAC ES saw reduced proficiency across Grades 3-5

Percentage of ES Scholars at Performance Levels in ELA

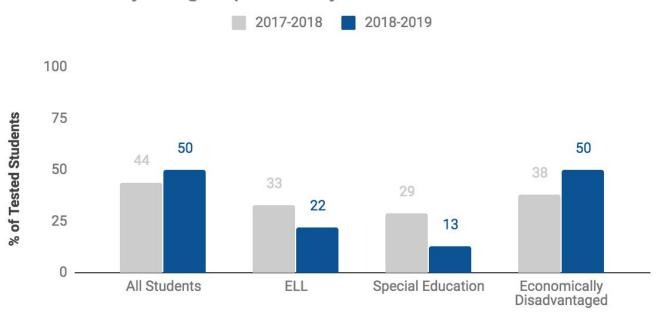
Distribution of performance levels among tested students across academic years





Proficiency levels of Returning 3-5 Scholars in ELA

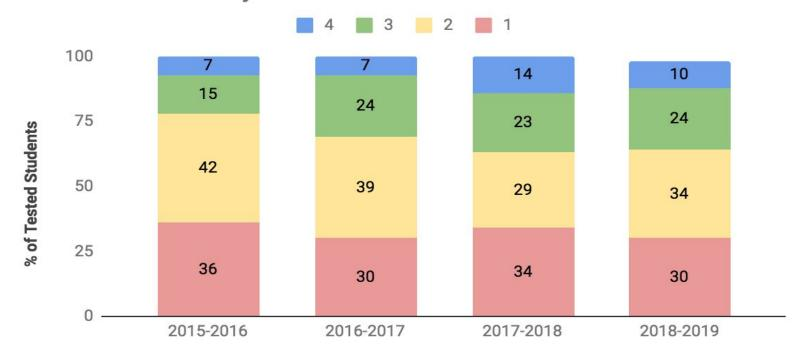
Percentage of returning students meeting grade level standards by subgroup across years





Percentage of ES Scholars at Performance Levels in Math

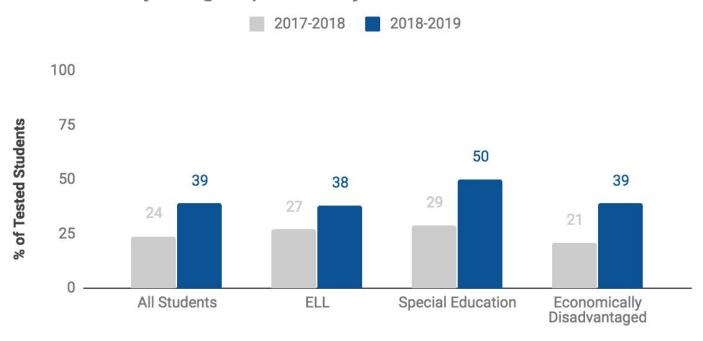
Distribution of performance levels among tested students across academic years





Proficiency levels of Returning 5 Scholars in Math

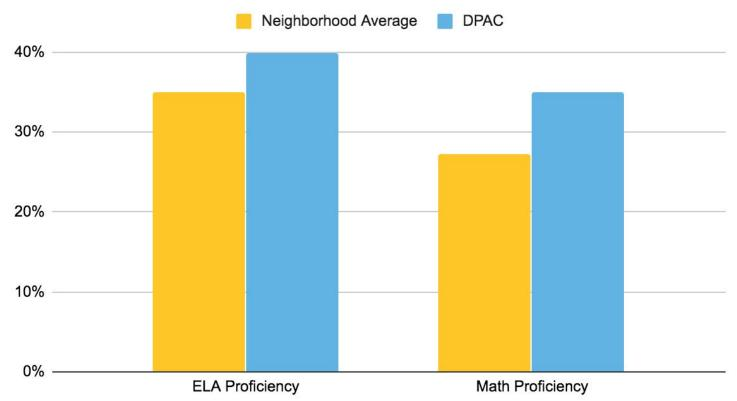
Percentage of returning students meeting grade level standards by subgroup across years





Proficiency Against Neighborhood Schools

ELA & Math Proficiency





DPAC ACTION STEPS

Expanded reading blocks LITERACY FOCUS Focus on phonics in K-2 01 Close reading skills in 3-5 GWIN time during school 02 **CLOSING GAPS** Hour tutoring after school Saturday Academy Mindfulness & Social Workers 03 **CULTURE** SEL Curriculum **Academic Celebrations**



DPAC ACTION STEPS

Intensive leadership coaching COACHING 04 **Excellent school visits** Leader U Read & Read Program SPED SUPPORT 05 Hour tutoring after school Science Club JOY & LEARNING 06 **Creative Writing Club**

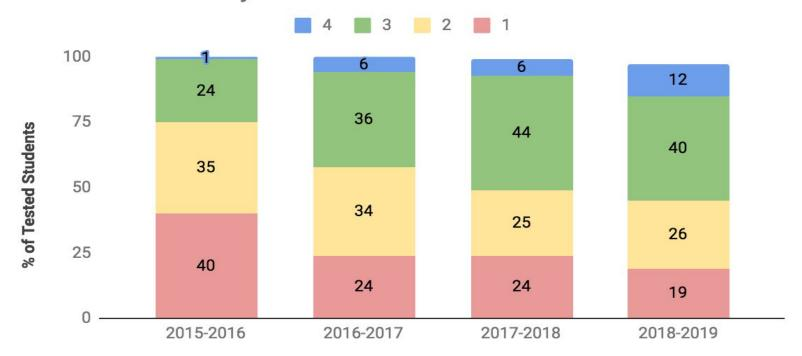


Nevada Smarter Balanced Assessment (SBAC) SY 2018-19 Results

Democracy Prep at the Agassi Campus Middle

Percentage of MS Scholars at Performance Levels in ELA

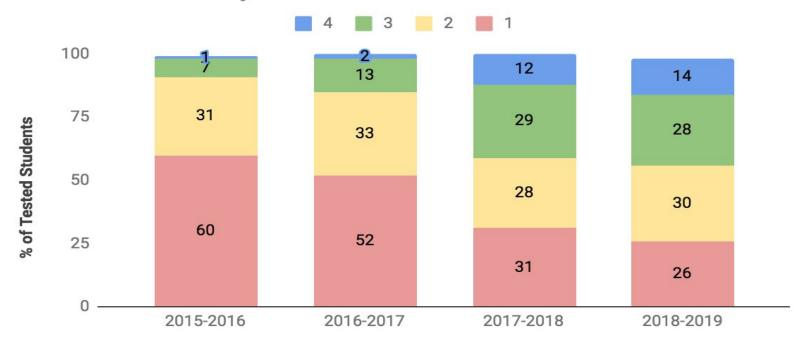
Distribution of performance levels among tested students across academic years





Percentage of MS Scholars at Performance Levels in Math

Distribution of performance levels among tested students across academic years





DPAC MS 2018-2019 Star Rating





ACT Exam SY 2018-19 Results

Democracy Prep at the Agassi Campus High

HIGH SCHOOL PERFORMANCE





HIGH SCHOOL PERFORMANCE









Provides a safe, structured, and supportive school community that is essential to ensure dramatic academic gains for all students

CULTURE OF COMMUNITY





CULTURE OF COMMUNITY





CULTURE OF CELEBRATION



CULTURE OF CELEBRATION





CULTURE OF CIVICS





CULTURE OF CIVICS





















ACADEMICS

- ACT
 Improvement
- 2. College Acceptance
- 3. SBAC Performance
- 4. 3-8 non-proficient



SCHOOL CULTURE

- 1. Scholar Pride
- 2. Suspension Reduction



ENROLLMENT

- 1. Scholar Retention
- 2. Full Enrollment by June 2020



TALENT

- 1. Teacher Retention
- 2. Survey Results
- 3. Teacher Growth



DEMOCRACY PREP



Work Hard. Go to College. Change the World!